Modeling Universal Instruction Selection

Gabriel Hjort Blindell^{1,2}, Roberto Castañeda Lozano^{2,1}, Mats Carlsson², and Christian Schulte^{1,2}

School of ICT, KTH Royal Institute of Technology, Sweden SICS Swedish Institute of Computer Science, Sweden

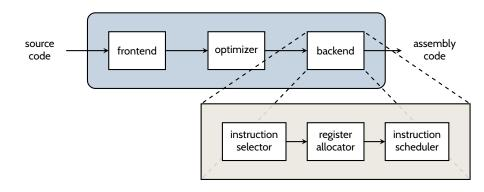




SCS, 8 June 2016

This research has been funded by LM Ericsson AB and the Swedish Research Council (VR 621-2011-6229).

Inside a Typical Compiler



Graph-based Instruction Selection int f(int a) { int b = a * 2: int c = a * 4: return b + c; mac pattern graph matches (data-flow graph)

program graph (data-flow graph) **Task:** Select matches such that program graph is covered

State of the Art

- Program graphs per basic block
- Select instructions block-wise (local instruction selection)
- Select using greedy heuristics
- Pattern graphs only capture data flow

Talk Overview

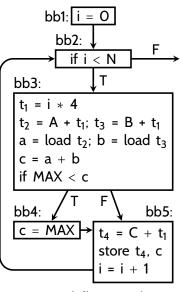
- A motivating example
- Novel program and instruction representations
- Constraint model for universal instruction selection
- Proof-of-concept experiments
- Conclusions and future work

A MOTIVATING EXAMPLE

Program Example

Saturated vector addition:

```
int i = 0;
while (i < N) {
  int c = A[i] + B[i];
  if (MAX < c)
    c = MAX;
  C[i] = c;
  i++;
}</pre>
```



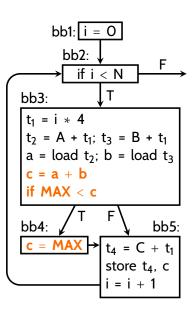
control-flow graph

Instruction Examples

satadd

Difficult properties:

- Incorporates control flow
- Extends across multiple blocks

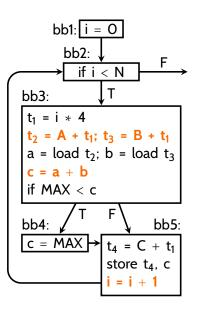


Instruction Examples

add4

Difficult properties:

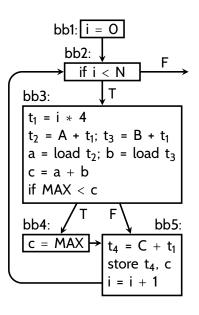
- Must move computations across blocks (global code motion)
- May incur additional copy overhead



Actual Instructions

- satadd Common in DSPs
- add4 Intel, ARM, TI, . . .

Architectures will only become *more* complicated, not *less!*



Universal Instruction Selection

- Selects instructions for entire function (global instruction selection)
- Selects instructions for both computations and branching
- Supports global code motion
- Takes data-copying overhead into account

Prerequisites:

- Representations that capture both data and control flow
- An expressive methodology, such as CP

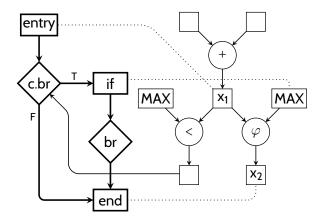
REPRESENTATIONS

PROGRAM AND INSTRUCTION

Program Representation (Based on SSA) block bb1 definition edge operation -Ν 4 datum operation bb2 В end bb3 ld br MAX MAX br control-flow graph st

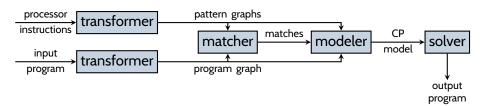
Instruction Representation

satadd:





Our Approach



Decision Variables

$sel(m) \in \{0,1\}$	Is a match <i>m</i> selected?
$place(m) \in B$	In which block is a match <i>m</i> placed?
$def(d) \in B$	In which block is a datum d defined
	(made available)?
$loc(d) \in L$	In which location is a datum d stored?
$succ(b) \in B$	What is the block order?

Global Instruction Selection

Every operation o in the program graph must be covered by exactly one selected match:

$$\sum_{\substack{m \in M \text{ s.t.} \\ o \in \text{covers}(m)}} \text{sel}(m) = 1$$

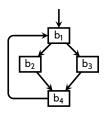
Global Code Motion

■ Every datum *d* must be produced before being used...

Dominance

- A block b dominates another block b' if every control-flow path from entry block to b' goes through b
- A block always dominates itself

Example:



$$\begin{aligned} &dominates(b_1) = \left\{b_1\right\}\\ &dominates(b_2) = \left\{b_1, b_2\right\}\\ &dominates(b_3) = \left\{b_1, b_3\right\}\\ &dominates(b_4) = \left\{b_1, b_4\right\} \end{aligned}$$

Global Code Motion

Every datum d must be produced before being used, meaning d must be defined such that d dominates every match m that uses d:

$$def(d) \in dominates(place(m))$$

■ For each definition edge $b \cdots d$:

$$def(d) = b$$

Remaining constraints:

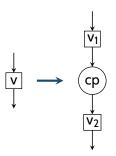
(see paper for details)

Data Copying

■ For every selected match *m* that enforces a location requirement on a datum *d*:

$$sel(m) \Rightarrow loc(d) \in stores(m, d)$$

Copy Extension of Program Graph



- When locations for v_1 and v_2 can be the same, select special *null-copy pattern* with zero cost
- Otherwise select appropriate copy instruction

Fall-through Branching

All blocks must form a circuit:

$$circuit(\cup_{b\in B}\{succ(b)\})$$

■ For each selected branch instruction *m* that falls through to block *b*:

$$sel(m) \Rightarrow succ(place(m)) = b$$

Objective Function

Minimize execution time:

$$\sum_{b \in B} \mathsf{freq}(b) \times \sum_{\substack{m \in M \text{ s.t.} \\ \mathsf{place}(m) = b}} \mathsf{cycles}(m)$$

where $freq(\cdot)$ is estimated execution frequency (provided by the compiler)

Implied and Dominance Constraints

(see paper for details)

Branching Strategy

- Eagerly cover non-copy operations
 - ► Try sel(m) = 1 in non-increasing |covers(m)| order (mimics maximum munch [Cattell 1978])
- Remaining decisions left to the solver

Limitations

- Redundant loads of constants
 - Impact: Significant
 - Fix estimate: Easy
- Cannot handle if-conversions (predicated instructions)
 - Impact: None significant (depends on hardware)
 - ▶ Fix estimate: Difficult

(not even handle by state of the art)



Benchmarks

Input programs:

- 16 functions from MediaBench [Lee et al. 1997]
 - More than 5 LLVM IR instructions
 - No function calls or memory instructions
 - Compiled and optimized using LLVM 3.4 (-O3 flag)
 - ► Size of corresponding program graphs: 34–203 nodes

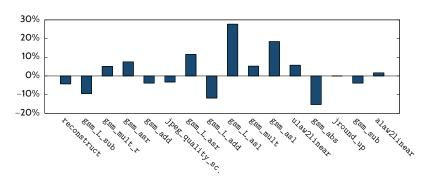
Target machines:

- MIPS32
 - 1. Standard instructions
 - 2. Expected outcome: No significant speedup over LLVM
- Fancy[™] MIPS32
 - 1. MIPS32 extended with SIMD instructions
 - 2. Expected outcome: Some speedup over LLVM

Setup

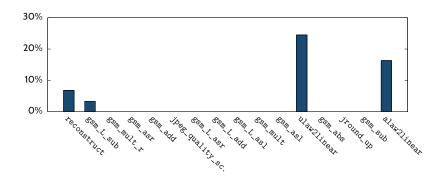
- Model **implemented** in MiniZinc
- Solved with CPX 1.0.2
 - Using Linux, Intel Core i7 2.70 MHz, 4 GB memory

MIPS32: Estimated Speedup over LLVM



- All functions solved to optimality
- Runtimes: 0.3-83.2 seconds (median 10.5 seconds)
- Geometric mean speedup: 1.4%
- Better cases: due to global code motion
- Worse cases: due to constant reloading

FancyTM MIPS32: Additional Speedup



- All functions solved to optimality
- Runtimes: 0.3-146.8 seconds (median 10.5 seconds)
- Geometric mean speedup: 3%
- Observation: SIMDs not used in "obvious" cases because that would actually degrade code quality

Conclusions and

FUTURE WORK

Contributions

Due to limitations of state-of-the-art approaches, we have:

- Introduced novel, universal representations
 - Captures both data and control flow
- Designed constraint model for universal instruction selection
 - Implements global instruction selection
 - Selects instructions for both computations and branching
 - Supports global code motion
 - ► Takes data-copying overhead into account
- Conducted proof-of-concept experiments

 Demonstrate that our approach:
 - Handles small and medium-size input programs
 - Yields results comparable with LLVM
 - Supports sophisticated hardware (such as SIMD instructions)

Future Work

- Address current model limitations
- **Experiment** with larger input programs and real hardware (such as Intel X86, ARM, Hexagon)
- Integrate with existing constraint model for global register allocation and instruction scheduling [Castañeda Lozano et al. 2014]



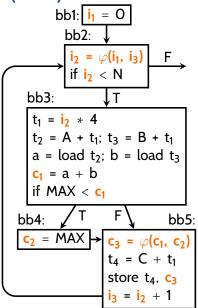
Related Work

Instruction selection:

- Using tree-based program and pattern graphs
 - ► [Glanville & Graham 1978], [Pelegrí-Llopart et al. 1988], [Aho et al. 1989]
 - Linear time, most guarantee optimality
- Extensions to DAG-based program graphs
 - ► [Ertl 1999], [Ertl et al. 2006], [Koes & Goldstein 2008]
 - Linear time, non-optimal
- Using IP and CP
 - ► [Gebotys 1997], [Bednarski & Kessler 2006], [Wilson et al. 1994]
 - ► [Bashford & Leupers 1999], [Martin et al. 2009], [Floch et al. 2010]
 - Restricted to pattern trees/DAGs

Static Single Assignment (SSA) Form

- A compiler standard [Cytron et al. 1991]
- Each variable must be defined only once (fixed by renaming)
- Use φ -functions to track renaming



Global Code Motion

■ Every non-selected match *m* is placed in the *b*_{mill} block:

$$sel(m) \Leftrightarrow place(m) \neq b_{null}$$

Every selected match m that incorporates control flow must not move control operations elsewhere in the program graph:

$$sel(m) \Rightarrow place(m) = entry(m)$$

Every datum m defined by a selected match m must be defined in either the block wherein m is placed, or in a block spanned by m:

$$sel(m) \Rightarrow def(d) \in \{place(m)\} \cup spans(m)$$

Objective Function

Minimize execution time:

$$\sum_{b \in B} \mathsf{freq}(b) \times \sum_{\substack{m \in M \text{ s.t.} \\ \mathsf{place}(m) = b}} \mathsf{cycles}(m)$$

where $freq(\cdot)$ is estimated execution frequency (provided by the compiler)

Minimize code size:

$$\sum_{\substack{m \in M \text{ s.t.} \\ \mathsf{sel}(m) = 1}} \mathsf{size}(m)$$

Implied Constraints

Every datum d must be defined by exactly one selected match m:

$$\sum_{\substack{m \in M \text{ s.t.} \\ d \in \text{defines}(m)}} \text{sel}(m) = 1$$

If a datum d is defined in some block b, then some selected match m must either be placed in b, or b be spanned by m:

$$\mathsf{def}(d) = b \Rightarrow \mathsf{sel}(m) \land b \in \{\mathsf{place}(m)\} \cup \mathsf{spans}(m)$$

■ If two matches m_1 and m_2 impose conflicting location requirements on the same datum, select at most one of them:

$$\operatorname{sel}(m_1) + \operatorname{sel}(m_2) \leq 1$$

Dominance Constraints

- Remove symmetric solutions due to equivalent locations:
 - Identify subsets S of values such that any solution with loc(d) = v and $v \in S$ can be replaced by an equivalent solution with loc(d) = max(S), for any $d \in D$.